A FREE DOWNLOAD FROM SpeechPage.com! Item:FREE SP EX LNG TX

Page

Expressive Language Diffmare's Session Ideas! With AAC Option!

3. Place one picture at a time

inside the matching folder. (A

small piece of tape may help to

Find More Great Fun & Hands-On Speech Therapy Materials at SpeechPage.com!

SpeechPage's INTRODUCTORY EXPRESSIVE REPORTING ACTIVITY!

1. Print out the pages and glue the window, door & box cover scene pages each to the front of a file folder.



2. Print & Laminate the pages with the larger cards and cut them out.

4. Ask the client to look through the window (or in the door, box): (i.e. open the file folder & peek inside.) Then ask the client: "What did you see outside of the window?" The intent is that

they appropriately 'expressively report' an answer.

hold it in place.) Shut the folder. OPTIONAL INTRO AUGMENTATIVE/ ALTERNATIVE COMMUNICATION (AAC

ADDITIONAL USAGE IDEA:

Set up the client's appropriate AAC system using the matching communication symbol(s). (For example: velcro them onto a binder or overlay-based speech generating device.)

The intent is that the client use these matching symbols to express with AAC to the communicative partner their answer to the question of "What did you see?" This activity is designed to provide a motivating environment for an initial level of expressive AAC that is not requesting, but rather it is a responding & reporting type activity.

An OPTIONAL "I saw a..." sentence strip is included for clients working at the sentence building level.



5. Advance Usage Ideas: Describing Items Using Details: Instead of naming it, ask the client to give details about what they saw (Ex: "It has four legs.") and have other group members guess what it might be, based on that clue. Continue with one description & guess at a time until the correct picture is named.


The intent is that the client is learning to use their expressive communication to report what they have seen. Minimize prompts. Allow them to independently express!

NOTE: As with all educational and therapy materials, the abilities and limitations of the individual must be considered before choosing these or any AAC materials for usage. Not all clients are capable of using specific forms of AAC. It is the responsibility of the clinician to determine the suitability for use in their particular application. Recommendations for appropriate Speech Language Therapy, therapy materials or communication systems can only be made by a qualified Speech Language Pathologist (SLP) following a formal multi-factored Speech and Language evaluation. These materials are not an endorsement of or replacement of training for any form of AAC.

(Possible Suggestions Only: The experienced Clinician's guidance and judgement to appropriateness of any activity in therapy is required. Use of every therapy plan must ALWAYS be decided upon by the qualified Speech Language Pathologist based on goals and abilities appropriate to their specific clients.


© 2005 to 2019 Don D'Amore MA CCC-SLP SPEECHPAGE.COM PUBLISHING CO. All Rights Reserved. MAY BE REPRODUCED FOR PRIVATE USE ONLY! NO PARTS MAY BE EXTRACTED AND THIS MAY NEVER BE USED FOR PROFIT OR SALE:

BUT NEVER USED FOR PROFIT OR SAL C-SLP SPEECHPAGE.COM PUBLISHING CO.All Rights Reserved. MAY BE REPRODUCED,



© 2005 to 2019 Don D'Amore MA CCC-SLP SPEECHPAGE.COM PUBLISHING CO. All Rights Reserved.

MAY BE REPRODUCED FOR PRIVATE USE ONLY! NO PARTS MAY BE EXTRACTED AND THIS MAY NEVER BE USED FOR PROFIT OR SALE!



Print, laminate, cut and use with SpeechPage Look Outside Window Activity



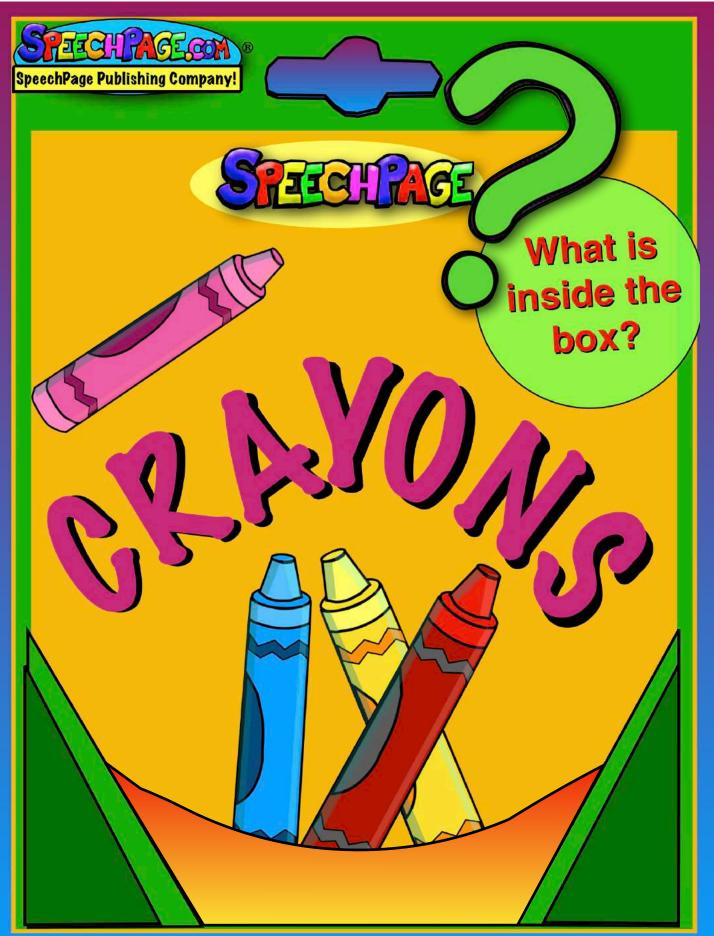
© 2005 to 2019 Don D'Amore MA CCC-SLP SPEECHPAGE.COM PUBLISHING CO. All Rights Reserved.

MAY BE REPRODUCED FOR PRIVATE USE ONLY! NO PARTS MAY BE EXTRACTED AND THIS MAY NEVER BE USED FOR PROFIT OR SALE!




© 2005 to 2019 Don D'Amore MA CCC-SLP SPEECHPAGE.COM PUBLISHING CO. All Rights Reserved.

MAY BE REPRODUCED FOR PRIVATE USE ONLY! NO PARTS MAY BE EXTRACTED AND THIS MAY NEVER BE USED FOR PROFIT OR SALE!

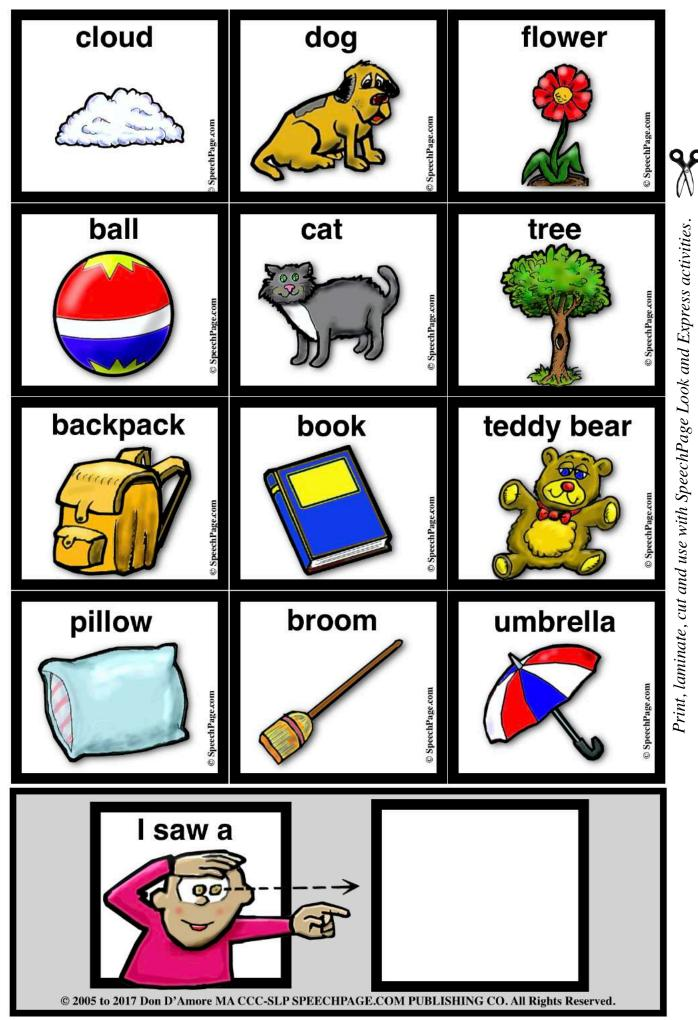



© 2005 to 2019 Don D'Amore MA CCC-SLP SPEECHPAGE.COM PUBLISHING CO. All Rights Reserved.

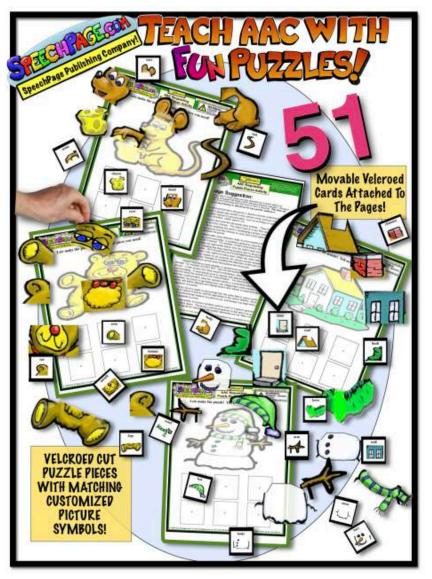
MAY BE REPRODUCED FOR PRIVATE USE ONLY! NO PARTS MAY BE EXTRACTED AND THIS MAY NEVER BE USED FOR PROFIT OR SALE!



© 2005 to 2019 Don D'Amore MA CCC-SLP SPEECHPAGE.COM PUBLISHING CO. All Rights Reserved. MAY BE REPRODUCED FOR PRIVATE USE ONLY! NO PARTS MAY BE EXTRACTED AND THIS MAY NEVER BE USED FOR PROFIT OR SALE!







SpeechPage's Intro to <u>AAC Requesting</u> Puzzles Activity 4B

Does Your Student Learning to use AAC LOVE PUZZLES?

This set is designed to use that strong puzzle motivator to help teach communications skills using AAC Strategies!

51 Different Pieces/Cards
Velcroed to these SpeechPages!
Ready-To-Use & FULLY
ASSEMBLED IN THE USA!
We Laminate & HAND-CUT
each of the puzzles in this unique
product for you! Allows for
motivating One-of-a-kind AAC
Language Learning!

Find More Great Fun & Hands-On Speech Therapy Materials at SpeechPage.com!

TECH PAGE COM SpeechPage Publishing Company

USE CODE: AAC10 To Save 10% Off Your Total Online Order! (Limited Time Offer!)

Ready-Made & Ready To-Use! Laminated & Velcroed!

Fun and Creative AAC Materials Designed by an SLP who Specializes in AAC & Autism

AAC & Autism

Intro To AAC Expressive Reporting 4J! NEW SET! hold Them 52 Velcroed Cards Attached to the Pages! Unique Hands-On Interactive Learning! SIMPLE AND FUN TO USE! Four uniquely designed SpeechPages w/ Special HINGED-VELCRO DOORS! Client uses the customized communication symbols velcroed to the page to "report" what they saw when they peak in the door! Age-appropriate for a wide range! Unique AAC that ISN'T about "Asking", It's telling!





- 48 Velcroed Cards Attached to the Pages!
- Unique Hands-On Interactive Learning! Client uses customized picture communication cards that are velcroed to the page to collect matching illustrated FUN TREATS! ("snacks on a plate", "candy in a jar", etc.) Extra Suggestions Page Included!

Code: AACAP4K/

NEW SET!

Fun and Motivating to use!

12 DIFFERENT

TWO-STEP

AAC Ask For FUN Outcomes! 4F

48 Velcroed Cards Attached to the Pages!

Interactive SpeechPages w/ motivating activities & communication symbols designed to encourage Expressive AAC! Special Cuts in the pages allow for unique fun interactive AAC activities such as "Feed" the Hungry Boy a Cookie! PLUS Helpful Tip Sheet!


Code: AACAO4F /

Code: AACWYS4J /



Asking is a valuable way to begin introducing students to AAC. This set goes beyond asking for objects! Designed to help the client learn to ask for desired outcomes.

The specially drawn picture communication symbol cards. attached with Velcro, are to be used to request that the clinician perform an action such as make them a shaving cream snowman, or drawing them a flower! FOUR SpeechPages with 9 removable/Velcroed custom Picture Symbol cards per page & Handy Tip Sheet!



AAC Ask For 2-Step Outcomes! 4G

Code: AACAO4E /

FUN & MOTIVATING AAC Speech Tx Sessions! Four SpeechPages each w/ 6 Custom Symbols Velcroed on them!

Specially illustrated communication symbols designed for the client to spontaneously express two specific requests to gain desired outcomes involving two separate stages. (Ex. "dip wand", "blow bubbles" etc.) Plus: Two-sided suggestion page!

Code: AAC2AO4G /





Intro to AAC Requesting Puzzle Activity Sets 4B, 4C and NEW 4H!

Each set has FOUR Introductory level (AAC) request for puzzle pieces SpeechPages, giving

clients both a real reason to communicate and a way how!

A light shaded outline of the puzzle makes it clear which brightly colored pieces are needed. Designed for the Clinician to hold the puzzle pieces while the client asks for each of them using the matching symbols. Each Page has 6 custom matched Velcroed, picture symbols!

Code: AACAP4B Code: AACAP4H (Shown) (NEW!)

Code: AACAP4C /

Intro to AAC Requesting Items Activity 4D!

48 Velcroed Cards Attached to the Pages!

Illustrated scenes out of daily life allow for structured practice of asking needs occurring during a typical day! Functional themes such as "clothes to get dressed" or "snack time choices"! Motivation to complete the picture item collection encourages functional expressions! Client asks for missing pieces using matching picture card on the page! PLUS Tip Sheet!

Code: AACAP4D /

Any Size Online Order hips for ONLY \$4,99!

WARNING: Choking hazard small parts. Not for children under 3yrs.

POPUL'AR

© 2005 to 2019 Don D'Amore MA CCC-SLP SPEECHPAGE.COM PUBLISHING CO. All Rights Reserved. MAY BE REPRODUCED FOR PRIVATE USE ONLY! NO PARTS MAY BE EXTRACTED AND THIS MAY NEVER BE USED FOR PROFIT OR SALE:

Go To <u>SpeechPage.com</u> to sign up your email for our latest deals, downloads, and discounts. 2005 to 2019 Don D'Amore MA CCC-SLP SPEECHPAGE.COM PUBLISHING CO. All Rights Reserved. MAY BE REPRODUCED, BUT NEVER USED FOR PROFIT OR SALE!